

# Report on Student Satisfaction Survey & Feedbacks from Students, Teachers, Parents & Alumni

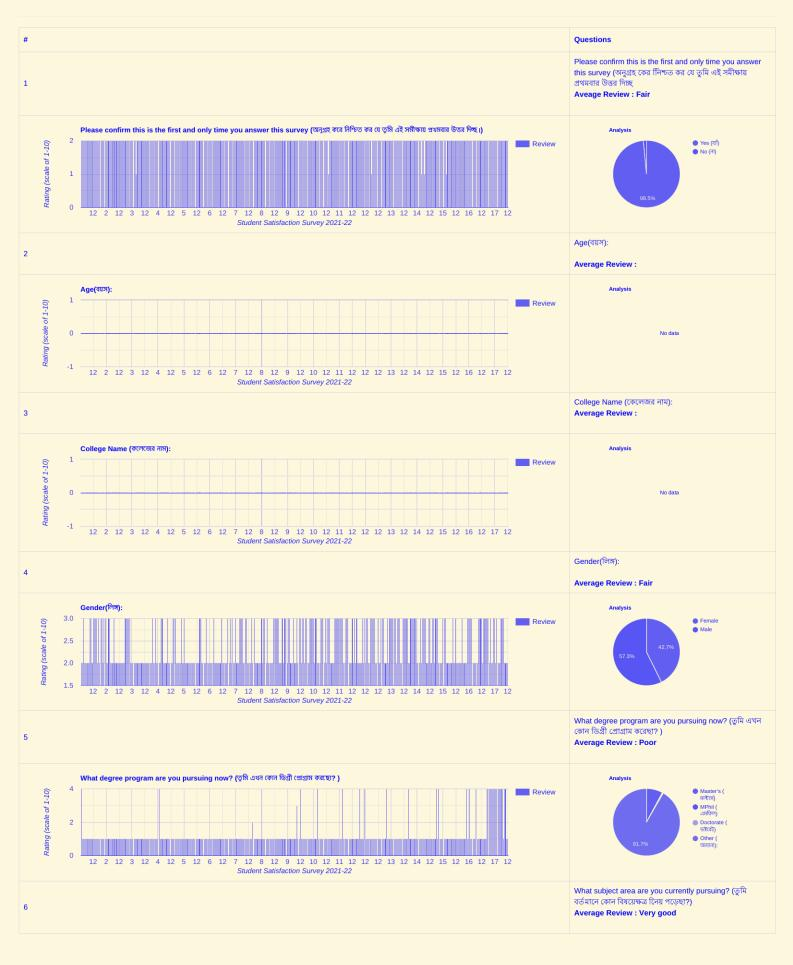
**Session: 2021-22** 



Internal Quality Assurance Cell Vijaygarh Jyotish Ray College Kolkata

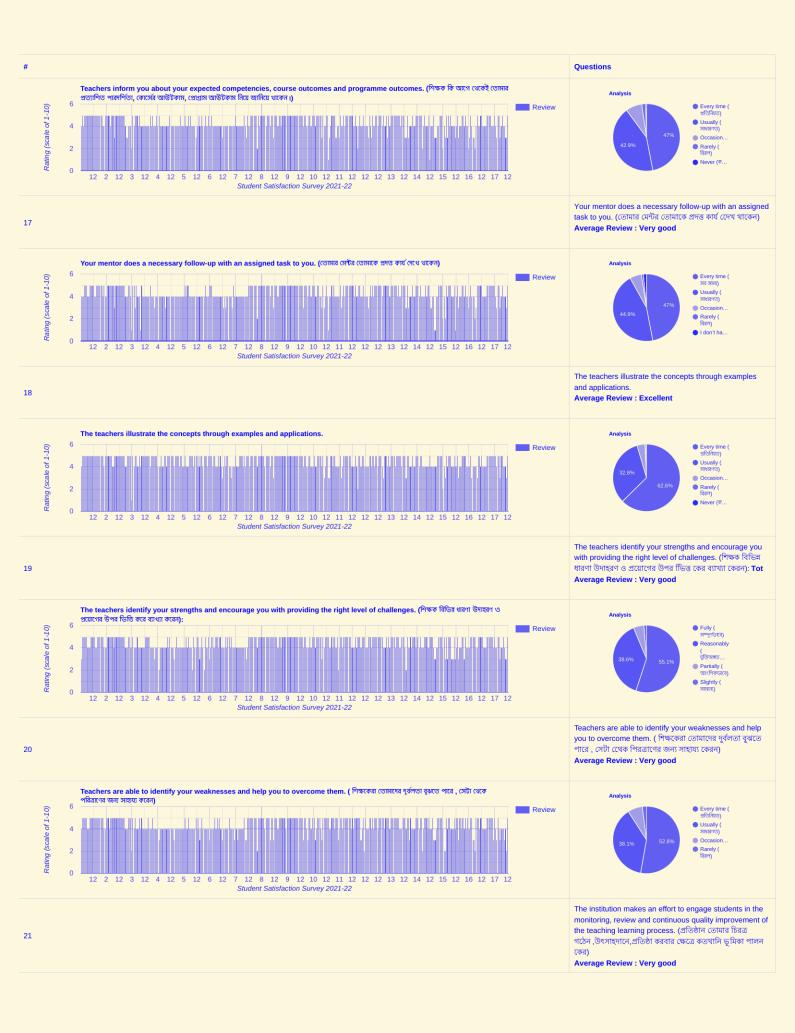
	<u>Contents</u>	Page No.
•	Student Satisfaction Survey Report	<b>1-</b> 7
•	Student feedback on Teaching-Learning Process & College Infrastructure	8 - 15
•	Gender Audit of Students	16 - 19
•	Feedback on Library	20 - 23
•	Mentoring of Students	24 - 32
•	Feedback Given by Parents/ Guardian of Students	33 - 38
•	Feedback of Alumni	39 - 45
•	Self-Appraisal of Teachers	46 - 54
•	Teachers' Feedback on Institution	55 - 65

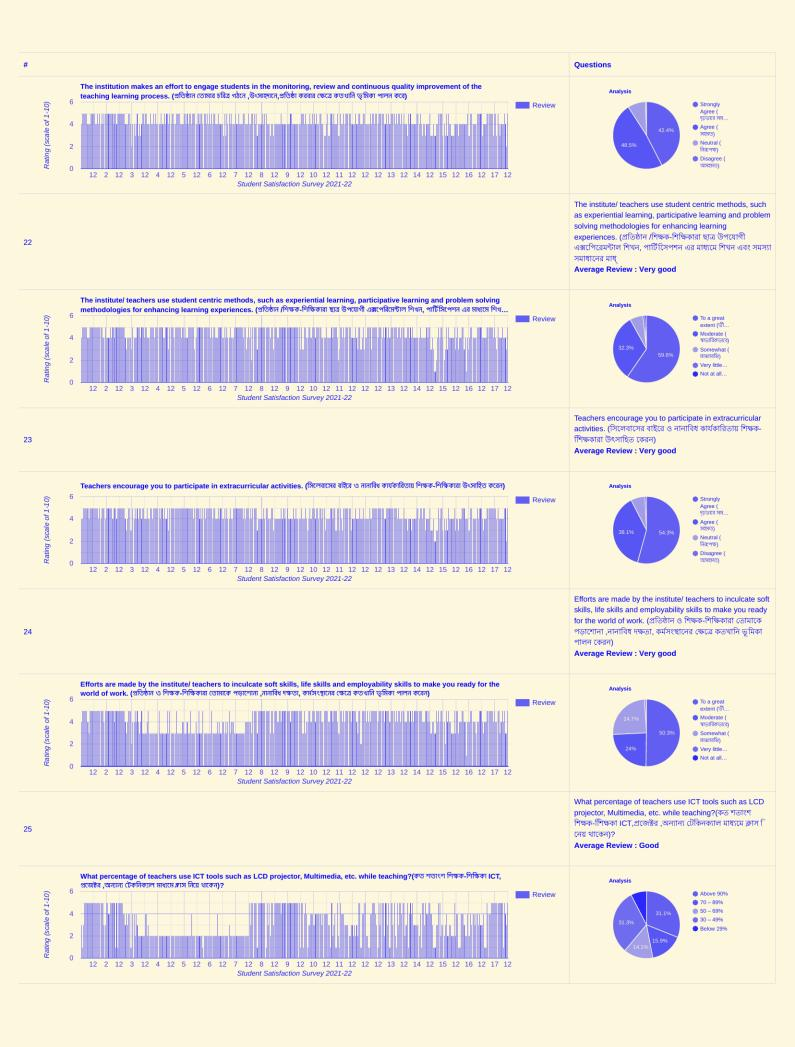
#### Student Satisfaction Survey 2021-22













### **Analysis on Student Satisfaction Survey 2021-22**

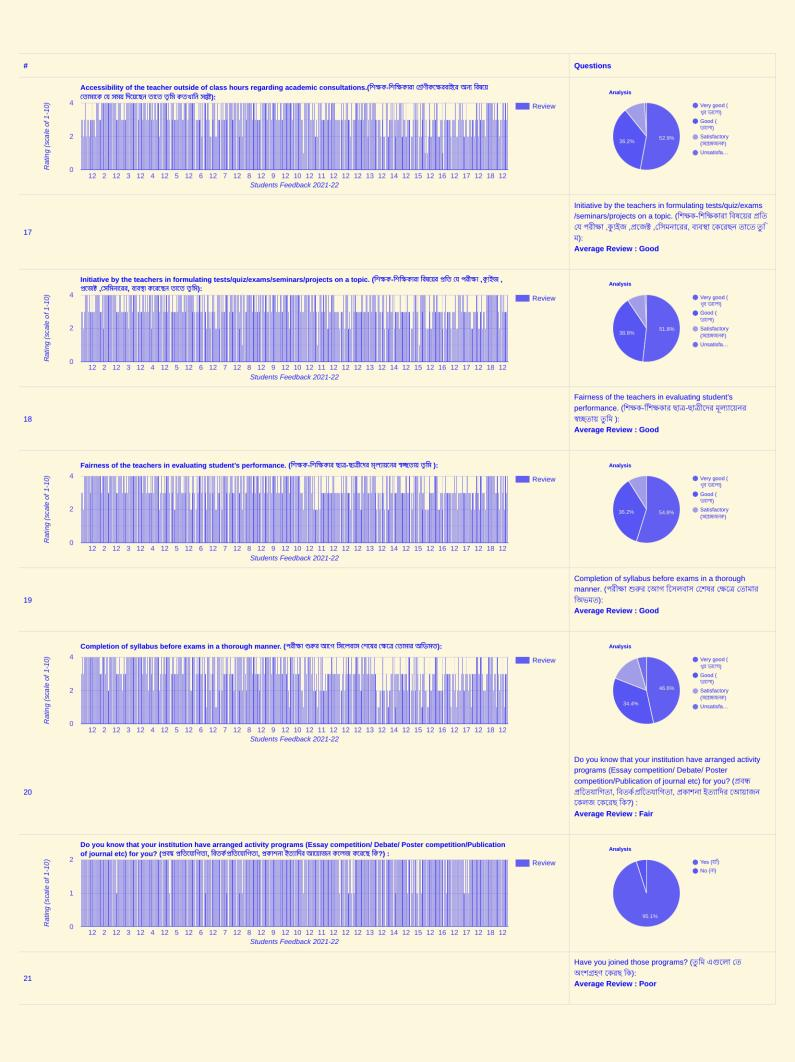
Students' satisfaction is the prime importance of any educational institution. Our students were asked questions on teaching-learning & other activities of the college. On the basis of their response the following analysis is made. Above 60% of the students agreed that 85 to 100% of syllabus is covered in the class and about 22% students said that about 70-84% syllabus is covered in class. However, almost all agreed that the teachers prepare well in class and also communicate properly with them. They have graded the teachers approach towards teaching as excellent, very good & good. All of them agreed that internal evaluation is always fair & most of them (80% & above) agreed that the performance of their assignments are discussed in class. 33% of students agreed that the institute takes interest in promoting internship, student exchange program etc regularly & further 42% said they do this quite often. The teaching and mentoring process in the institution felicitates the students in cognitive, social and emotional growth & provides opportunities to learn & grow. About 90% of the student agreed that teachers inform them about their course outcomes. Program outcomes & also mentor the assigned tasks to them. About 95% of students also agreed that the teachers illustrate the concepts through example, practical applications & also identify their strength and encourage them with the right level of challenges. Teachers also help them to identify their weakness & help them to overcome them. Also, above 90% students agreed that this institution makes effort to improve teaching learning process and the teachers use student centric methods such as experimental learning, participative learning & problem solving methodologies. Almost all of them agreed that teachers encourage them to participate in extra-curricular activities. More than 50% students agreed that efforts are made by the institute/ teachers to inculcate soft skills, life skills & employability skills. Most of the teachers use ICT tools such as LCD projector, multimedia etc. while teaching. About 95% of students agreed that the overall quality of the teaching-learning process in the institute is very good.

#### Students Feedback 2021-22

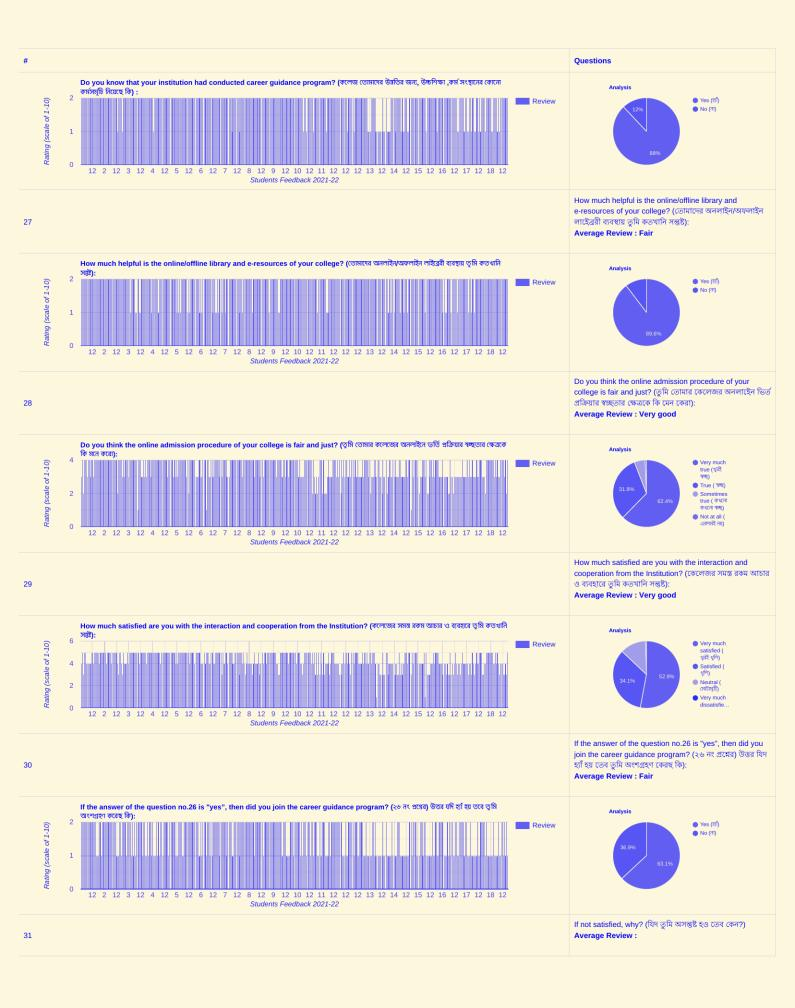


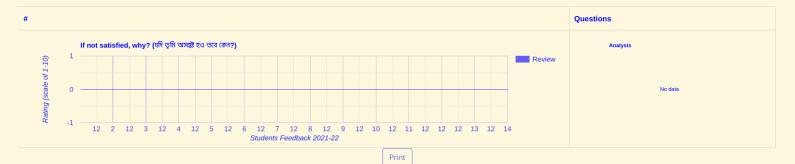












#### Analysis on Students Feedback 2021-22

Teaching-Learning interaction in today's date demands high quality internet facility. All students of our college agree that they have good internet facility which they access mainly through smart phones and then with the laptop/desktop. About 74% of students agree that many classes are held through online apps like Zoom, Google Meet, Skype, Team Link etc. Google classroom is the mostly used platform for online teaching which 94% of students agree. Our students also prefer online classes with e-learning material while staying at home. About 67% of students agree online classes are useful for them. More than 70% students are satisfied with the online classes using different online platforms. These online classes are conducted regularly & it is preferred by most of the students as it is time saving & easy to attend. Almost all (above 90%) students agree that the teachers generate interest in their subjects, and also communication skills and knowledge bases of their teachers are good. Above 80% of the students agree that they can access their teachers outside the class hours regarding academic consultations. Same percentages (80%) of students agree that the teachers take initiative in formulating tests/quiz/exam & maintain fairness in evaluating students' performance & complete the syllabus before exams in a through manner. Though almost all (95%) of students are aware that the college arrange essay competition, Debate competition, Publication of journal etc. but not even half of them joins the program because of poor internet connection & difficulty in concentrating online. However, those of them joined mostly (above 80%) agreed that they are satisfied with these programs. 69% of the students agreed that they are mentally stressed with this pandemic situation & out of them 44% require mental counseling programs. 88% of students are aware of career guidance program & 62% of them find it helpful. About 90% of the students agreed that online/offline library & e-resources of the college are helpful and also online admission of the college is fair & just. About 85% of all students agreed that they are satisfied with the co-operation & interaction from the college.

#### Questionnaire for Gender Audit of the students of VJRC organized by VJRC,







Print

## Analysis of Gender Audit of students of Vijaygarh Jyotish Ray College, 2021-22

Vijaygarh Jyotish Ray College is a co-educational institution with a fair balance between male & female students comprising of 52% & 48% respectively. About 70% students are aware that the college conducts gender awareness programs & gender sensitization program on regular basis as a part of its curriculum. About 95% of the students are aware of a separate Women Cell of the college & its functioning. About 90% students are aware of Grievance Redressal Cell. Most of the students agreed that the teachers are friendly towards students of all genders & the library, the office also offer equal opportunities to all genders.

#### Feedback on library of VJRC- 2021-22







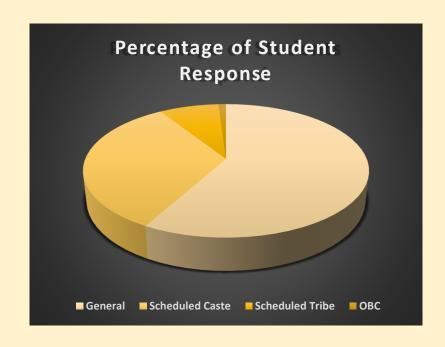
## Analysis of Feedback on Library of Vijaygarh Jyotish Ray College , 2021-22

Library is an integral part of any educational institution. Therefore, Vijaygarh Jyotish Ray College has exclusively updated it's library facility in both offline & online mode. Our students agree/ strongly agree that they can access the text books and reference books in the library via both offline & online mode. About 70% students access e-journal facility through INFLIBNET. Above 70% of students agree that they can access career guidance magazine, via both modes, e-books from National Digital Library and our own library uploads. Therefore, the students strongly agree that they are satisfied with our digital archive initiative of college library and interaction with the librarian and other library staffs of our college.

## REPORT ON MENTORING OF STUDENTS, VIJAYGARH JYOTISH RAY COLLEGE, KOLKATA, SESSION: 2021-2022

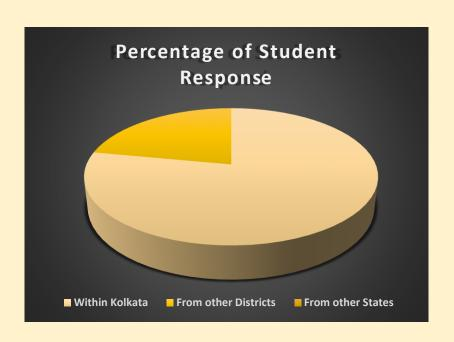
## 1. Students' Caste Category:

Options	Percentage of Students Respond
General	58
Scheduled Caste	33
Scheduled Tribe	8
OBC	1



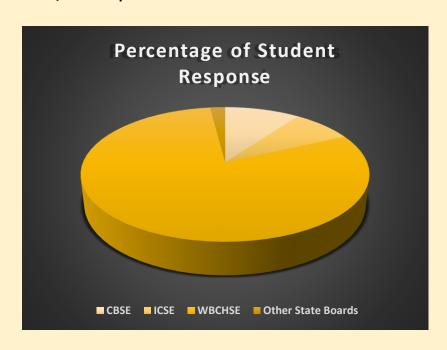
## 2. Students' Home Address:

Options	Percentage of Students Respond
Within Kolkata	78
From other Districts	22



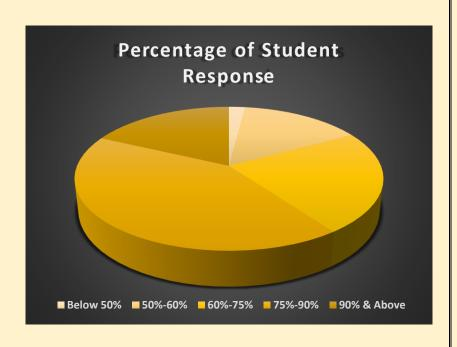
## 3. Name of the Board from which he/she had passed:

Options	Percentage of Students Respond
CBSE	10
ISC	8
WBCHSE	80
Other State Boards	2



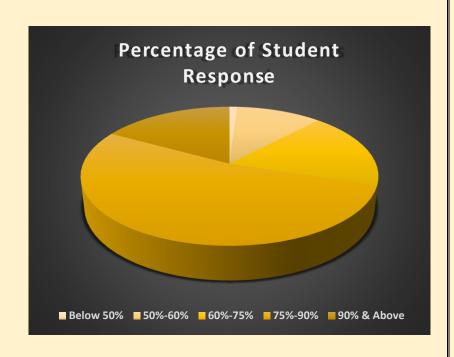
## 4. Percentage (%) of marks obtained in class XII:

Options	Percentage of Students Respond
Below 50%	2
50%-60%	15
60%-75%	23
75%-90%	42
90% &	
Above	18



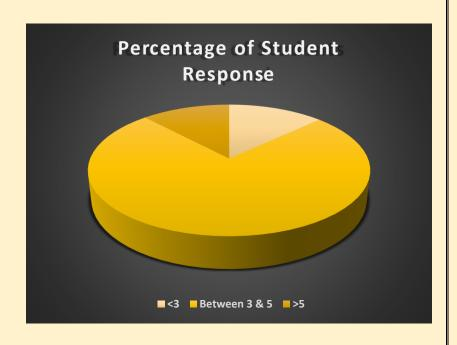
## 5. Percentage (%) of marks obtained in the last Semester:

Options	Percentage of Students Respond
Below 50%	1
50%-60%	11
60%-75%	18
75%-90%	53
90% &	
Above	17



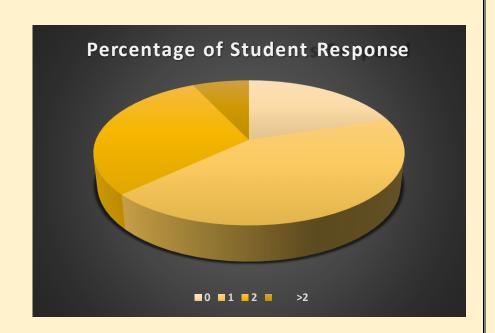
## 6. Number of family members:

Options	Percentage of Students Respond
<3	13
Between 3 & 5	75
>5	12



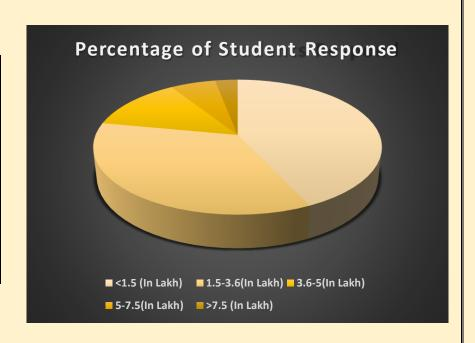
## 7. Number of Sibling:

Options	Percentage of Students Respond
0	20
1	43
2	30
>2	7



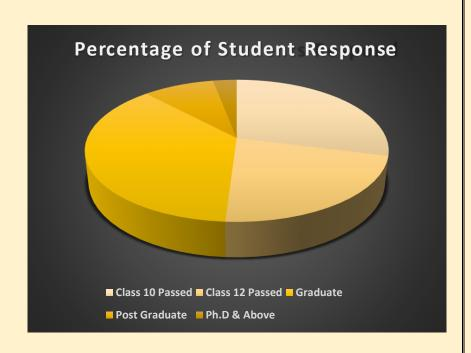
## 8. Approximate annual income of your family:

Options	Percentage of Students Respond
<1.5 (In Lakh)	43
1.5-3.6(In Lakh)	35
3.6-5(In Lakh)	13
5-7.5(In Lakh)	6
>7.5 (In Lakh)	3



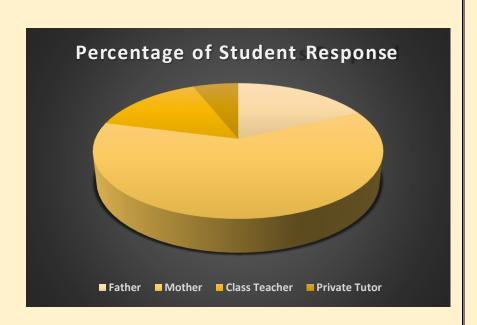
## 9. Educational Qualification of Parents:

Options	Percentage of Students Respond
Class 10	29
Passed	29
Class 12	22
Passed	22
Graduate	37
Post	9
Graduate	9
Ph.D &	
Above	3



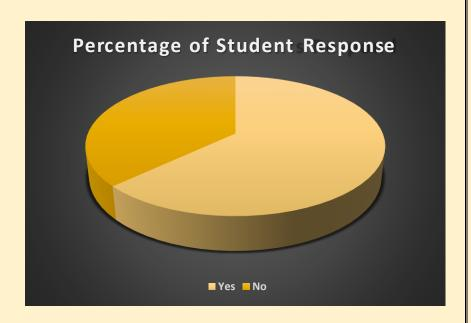
## 10. Who helped you in your early education?

Options	Percentage of Students Respond
Father	18
Mother	61
Class Teacher	15
Private Tutor	6



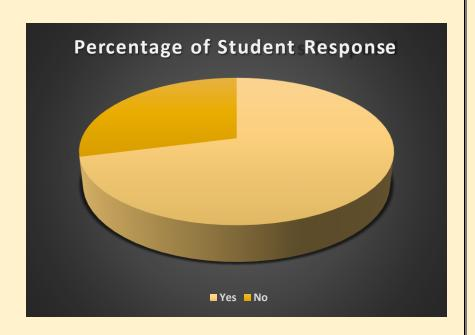
## 11. Are you feeling interested in online teaching system?

Options	Percentage of Students Respond
Yes	63



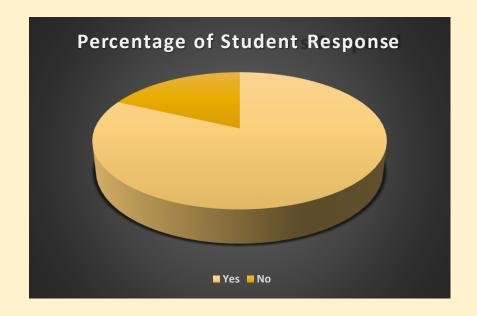
## 12. Do you want to continue with this subject after completing graduation?

Options	Percentage of Students Respond
Yes	71



## 13. Do you think mentoring is beneficial for you?

Options	Percentage of Students Respond
Yes	82



## **Analysis:**

Some questions are reported in diagrammatically as these are quantitative in nature and some parts of questions are summarized only in words as they are qualitative in nature.

- Students enrolled in our college are from different casts. 58% students came from General category, 33% came from SC category, 8% from ST category and 1% from OBC category.
- 2) Most of the students of our college came from within Kolkata (78%), 22% came from other districts of our State. No students got admission from there states.
- 3) Students from different boards like CBCS, ISC, WBCHSE etc. took admission in our college. Although mostly (80%) were from WB board. (i.e WBCHSE). 10% students from CBSE and 8% from ISC and rest 2% from other State boards.
- 4) 83% of the enrolled students learning 60% and above ranks obtained in class XII. 18% students having marks 90% and above in class XII.
- 5) 88% of the enrolled students got 60% and above marks in the last semester. 17% students obtained 90% and above marks in the said examination.
- 6) We also asked our students to state the number of family members in their faith.

  Survey reports reveal that about 75% students having family members from 3 to 5.

- 13% students having family members less than 3 and 12% students having grater the 5 members in the family.
- 7) We also asked our students to state the total number of siblings they have. We observed that. 43% having one sibling. 30% and 7% respectively having two and more than 2 siblings. 20% students having no sibling.
- 8) On the being of the reported annual income (approximate), we noticed that most of the students were coming from poor family background. 91% students reported that their annual family income is less than 5 lakh. Only 9% student's annual family income is having than 5 lakh.
- 9) Only 49% students reported that their parents having less then educational qualification (37% reported Graduate, 9% reported Post Graduate 3% reported having Ph.D and above). 29% and 22% of the students reported that their parents just completed 10th Standard and 12th Standard Educational Qualification.
- 10) Mainly mother helped our students in their early education (61%). Student's father (18%), class teacher (15%) and private tutor (6%) were also played an important role in the early stage of student's education.
- 11) 63% students prefer Online mode in pandemic situation. But, many students can't prefer this because of the fact that they cannot interact with teachers, not only that they also feel boring.
- 12) Most of the students (71%) prefer to carry forward with the same subject in the PG level.
- 13) Most of the students (82%) said that mentoring process is beneficial for them as it helps them towards career enhancement, planning for further education, job etc.

#### 14. Mode of Transport

Our college students mainly avail public transports like train, bus, auto rickshaw as mode of transportation to reach the college. Local students generally attain college by walking or use bi-cycle.

#### 15. Time to reach College

The time duration taken by most of the students is 10 to 45 mins. Few of them who travel a long distance takes a duration of 1 to 1.5 hours.

#### 16. Subject Selection

Students mainly opt their subjects as per their own interest. They basically try to enhance their knowledge as well as skill in the field of area of interest.

#### 17. Interest part of the Syllabus

Students are not satisfied with the whole syllabus of their respective subjects. Some parts of the syllabus they prefer most and some parts are not. For example, students from Microbiology department prefer Virology, Genetics and Industrial Microbiology as a subject of interest. Similarly, Students of Philosophy highly prefer Indian Philosophy and Buddhist Philosophy.

## 18. Online teaching mode

Maximum students prefer online classes in Pandemic Situation. But, in generally, they denies this mode of teaching because of the fact that they cannot interact with teachers, not only that they also feel boring.

## 19. Academic help

Students prefer more face-to-face classes to understand the subject matter of each subject clearly. Students from practical oriented subjects suggest for more practical classes for better hand on understanding.

## 20. Self-judgement for improving the academic results

Most of the students believe that rigorous practice, continuous writings and group discussions are helpful for improving the academic results.

## 21. Continuation with the same subject in the Post-Graduation level

Most of the students prefer to carry forward with the same subject in the PG level. Some students prefer to study for competitive exams or directly apply for jobs.

#### 22. Future career plan

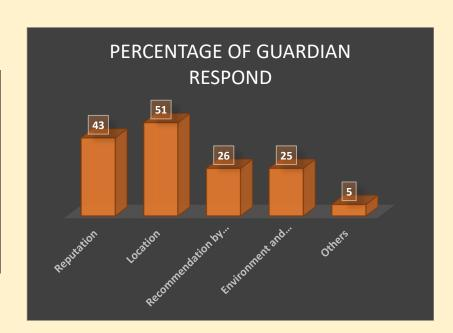
Most of the students (mainly girl students) want to become teachers after completion of Ph.D work. Boy students want to have small business plan, love to invest or have a start-up of their own.

#### 23. About Mentoring

Most of the students said that mentoring process is beneficial for them as it helps them towards career enhancement, guiding for future educational plan, job plan etc. REPORT OF FEEDBACK GIVEN BY PARENTS/ GUARDIAN OF STUDENTS, VIJAYGARH JYOTISH RAY COLLEGE, KOLKATA, SESSION: 2021-2022

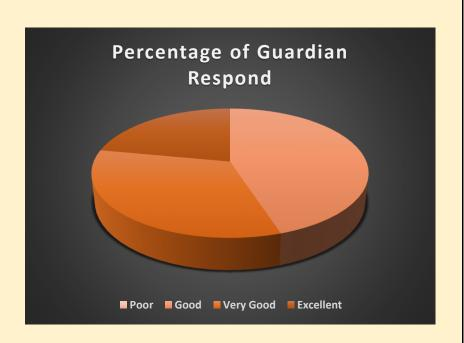
1. Reasons for Choosing Vijaygarh Jyotish Ray College (You may choose multiple options).

Options	Percentage of Guardian Respond
Reputation	43
Location	51
Recommendation	
by an Alumni	26
Environment and	
Ambience	25
Others	5



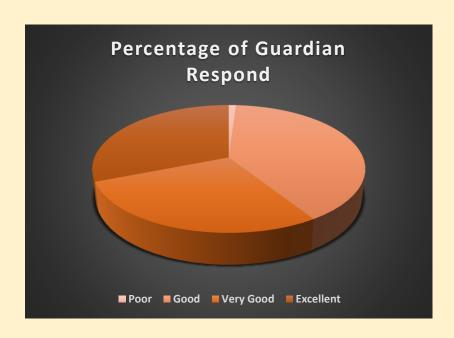
## 2. Campus Atmosphere

Options	Percentage of Guardian Respond
Poor	0
Good	40
Very	
Good	35
Excellent	25



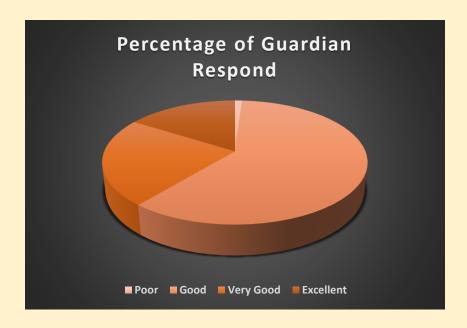
## 3. Transparency of Online Admission System

Options	Percentage of Guardian Respond
Poor	1
Good	37
Very	
Good	30
Excellent	32



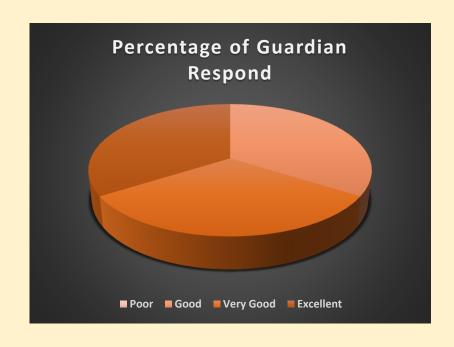
## 4. Fees Structure

Options	Percentage of Guardian Respond
Poor	1
Good	55
Very	
Good	26
Excellent	18



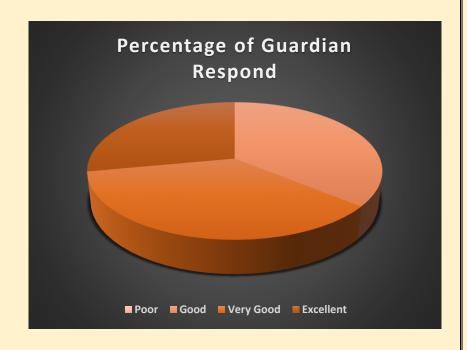
#### 5. Quality of Teaching

Options	Percentage of Guardian Respond
Poor	0
Good	33
Very	
Good	32
Excellent	35



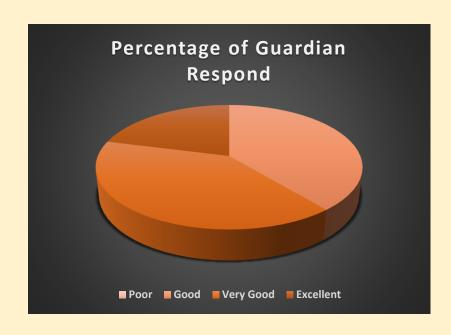
## 6. Regularity of Classes.

Options	Percentage of Guardian Respond
Poor	0
Good	35
Very	
Good	37
Excellent	28



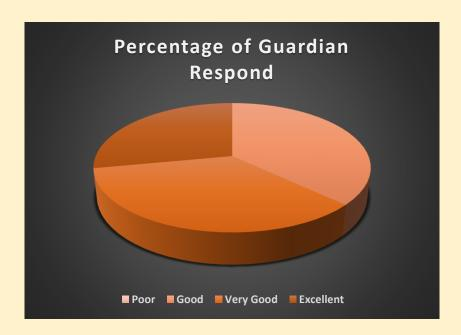
#### 7. Online Library Facility

Options	Percentage of Guardian Respond
Poor	0
Good	37
Very	
Good	42
Excellent	21



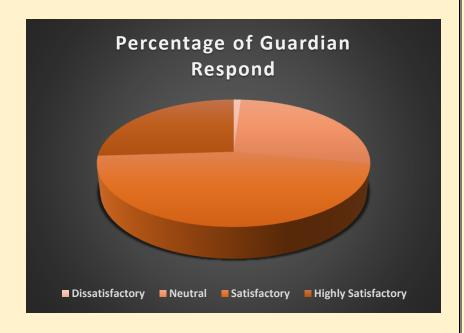
#### 8. Evaluation System

Options	Percentage of Guardian Respond
Poor	0
Good	36
Very	
Good	35
Excellent	29



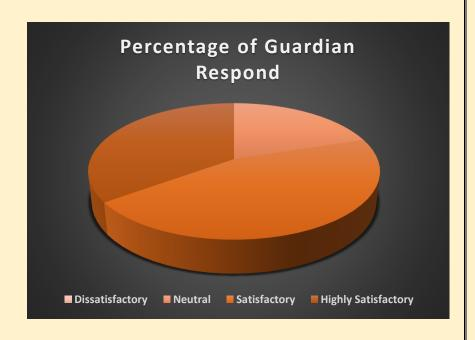
#### 9. Cooperation from Office Staff.

Options	Percentage of Guardian Respond
Dissatisfactory	1
Neutral	27
Satisfactory	46
Highly	
Satisfactory	26



#### 10. Overall Teaching-Learning and cooperation in this pandemic situation.

Options	Percentage of Guardian Respond
Dissatisfactory	0
Neutral	19
Satisfactory	44
Highly	
Satisfactory	37



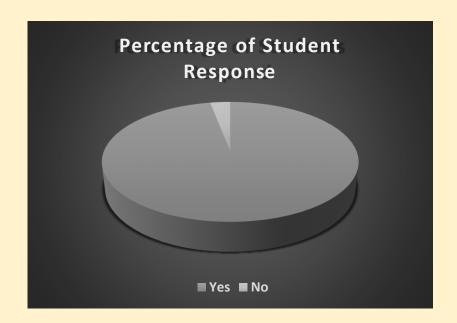
#### **Analysis:**

- Guardian of our college students were allowed to state the reason for choosing Vijaygarh Jyotish Ray College. Guardian may opt multiple options. 51% of the guardian reported that they choose Vijaygarh Jyotish Ray College for the location and facility, 43% opted this college for the college reputation, 26% reported that for the recommendation by our alumni, 25% for environment and ambience of the college.
- 100% of the guardian satisfied with the college atmosphere among them 25% said that the college atmosphere is excellent.
- 99% of the guardian reported that the transparency of online admission system is good among them 32% reported excellent.
- 99% of the guardian reported that the college fees structure is good, among them 26%
   reported as very good and 18% reported excellent.
- 100% guardian satisfied with the good quality of the teaching faculty, among them
   32% reported very good and 35% reported excellent.
- 100% guardian satisfied with the regularity of the college classes, among them 37% reported very good and 28% reported excellent.
- 42% guardian reported that online college library facility is very good, 21% guardian reported excellent, 37% guardian reported as good.
- 100% guardian was satisfied with the evaluation system, among them 29% said it has excellent, 35% said very good and 36% said good.
- 46% guardians were satisfied with the co-operation from college office staff and 26% were highly satisfactory.
- 44% guardians were satisfied and 37% guardians were highly satisfied with overall
   Teaching-learning and co-operation in during the pandemic situation.

# REPORT ON FEEDBACK OF ALUMNI, VIJAYGARH JYOTISH RAY COLLEGE, KOLKATA, SESSION: 2021-2022

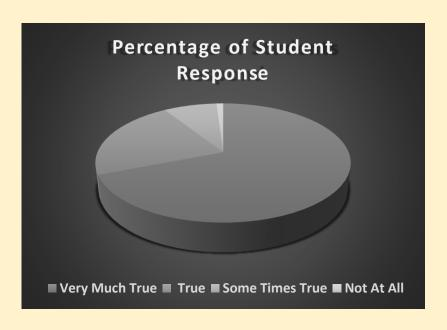
1. The education I received has helped me a lot.

Options	Percentage of Students Respond
Yes	98
No	2



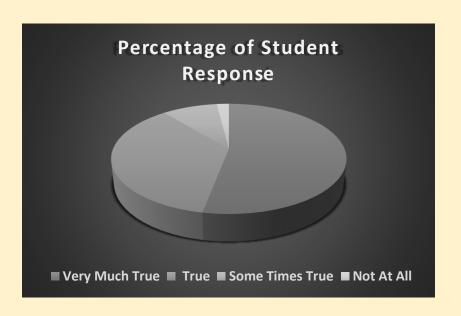
2. The teacher-student relationship is appreciable.

Options	Percentage of Students Respond
Very Much True	72
True	23
Some Times True	4
Not At All	1



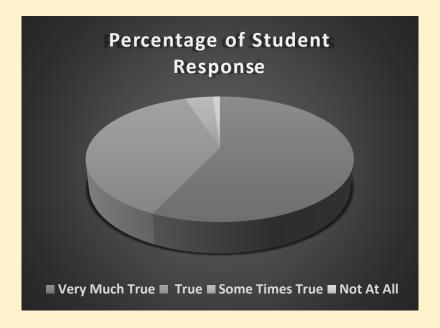
## 3. The evaluation system of the college is transparent.

Options	Percentage of Students Respond
Very Much True	53
True	37
Some Times True	9
Not At All	1



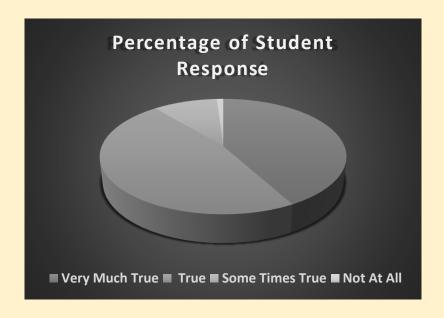
#### 4. I feel the admission procedure of this college is much transparent.

Options	Percentage of Students Respond
Very Much True	62
True	35
Some Times True	2
Not At All	1



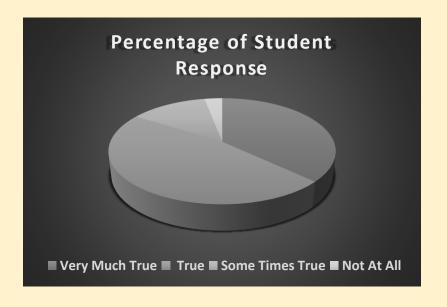
#### 5. I feel the laboratory is well equipped.

Options	Percentage of Students Respond
Very Much True	43
True	49
Some Times True	7
Not At All	1



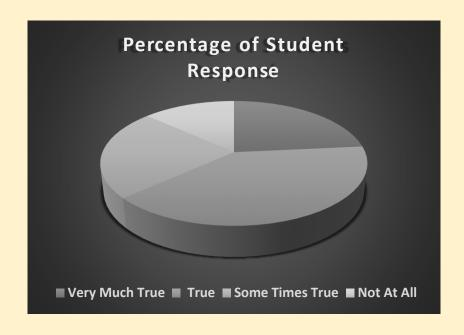
## **6.** The resource of the college library of this college is up to date.

Options	Percentage of Students Respond
Very Much True	38
True	49
Some Times True	11
Not At All	2



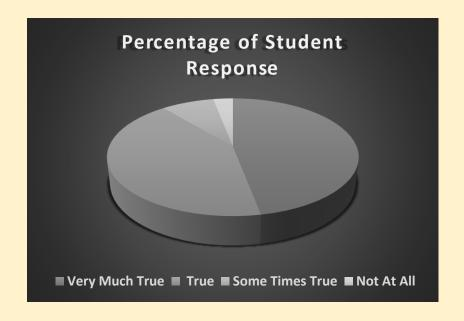
## 7. I feel canteen service and drinking water facility of this college are appreciable.

Options	Percentage of Students Respond
Very Much True	23
True	39
Some Times True	23
Not At All	13



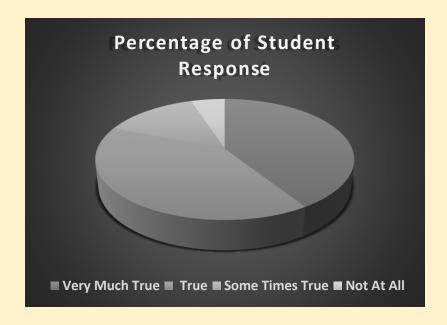
#### **8.** The development in the college in recent years is appreciable.

Options	Percentage of Students Respond
Very Much True	47
True	42
Some Times True	8
Not At All	3



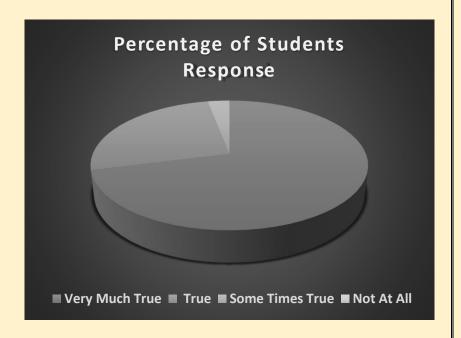
## **9.** The office service of this college is very appreciable.

Options	Percentage of Students Respond
Very Much True	43
True	45
Some Times True	10
Not At All	2



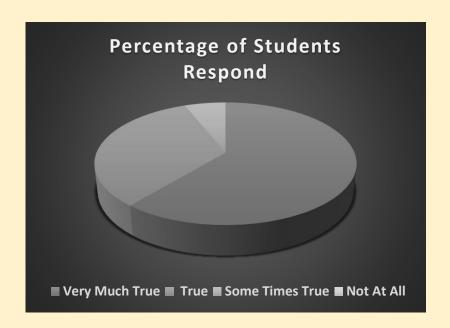
## 10. The College campus is ragging free.

Options	Percentage of Students Respond
Very Much True	79
True	19
Some Times True	2
Not At All	0



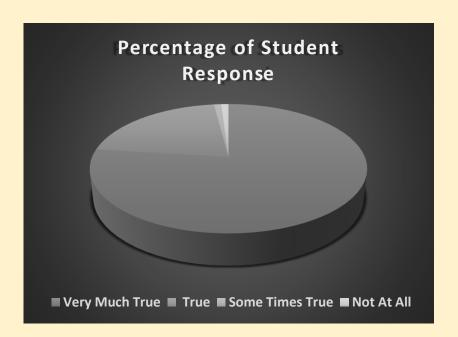
11. There is no discrimination among students based on gender, caste or economic status.

Options	Percentage of Students Respond
Very Much True	71
True	26
Some Times True	3
Not At All	0



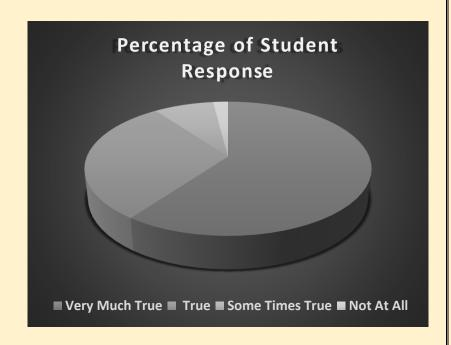
12. I feel proud to be the student of this college and I will recommend other students also to study in this college.

Options	Percentage of Students Respond
Very Much	70
True True	28
Some	20
Times True	1
Not At All	1



#### 13. The College encourages alumni participation in different programmes.

Options	Percentage of Students Respond
Very Much True	68
True	24
Some Times True	6
Not At All	2



#### **Analysis:**

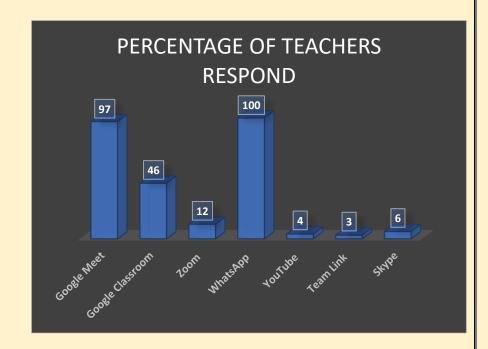
Our college student alumni are our asset. After successful completion of three years degree course, students may enter into college Students' Alumni. Their feedback is precious because it helps us for our betterment. We asked several questions considering different aspects of our college. Following the important feedback from our college alumni.

- a) 98% students agreed that the education they received helped them a lot.
- b) 95% students appreciate the teacher-student relationship.
- c) 90% students agreed the transparency of the evolution system of the college.
- d) 97% students that the admission procedure of our college is much transparent.
- e) 87% students reported that the resource of the college library is up to date.
- f) 62% students that canteen service and drinking water facility of this college are appreciated.
- g) 89% reported that the development in the college in recent years is appreciable.

## REPORT ON SELF-APPRAISAL OF TEACHERS, VIJAYGARH JYOTISH RAY COLLEGE, SESSION: 2021-2022

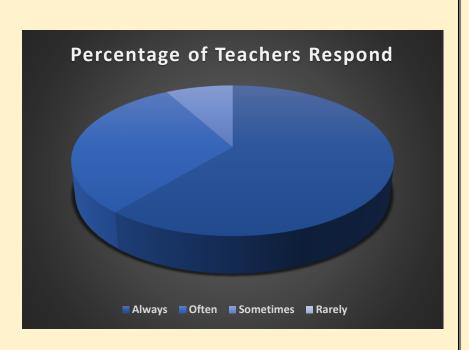
1. Online Platforms used in Online Teaching (Teachers should be able to choose multiple options here)

Options	Percentage of Teachers Respond
Google Meet	97
Google Classroom	46
Zoom	12
WhatsApp	100
YouTube	4
Team Link	3
Skype	6



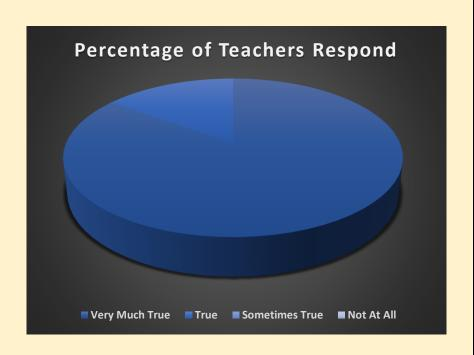
2. Do you provide E-Learning material?

Options	Percentage of Teachers Respond
Always	61
Often	31
Sometimes	8
Rarely	0



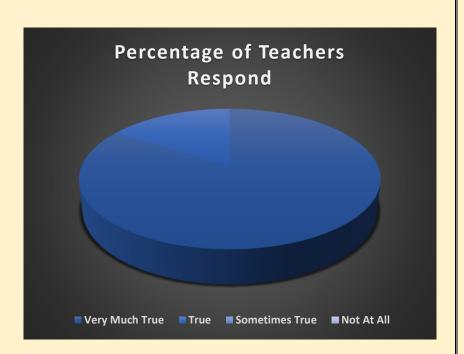
3. Do you welcome questions from students during your online classes?

Options	Percentage of Teachers Respond
Very Much	
True	85
True	15
Sometimes	
True	0
Not at All	0



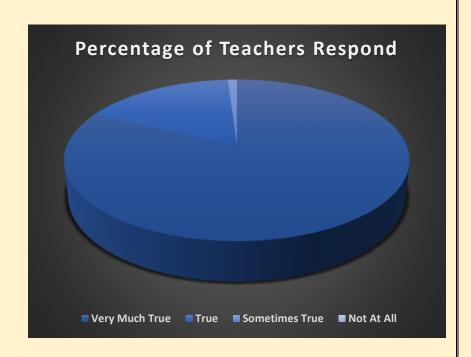
4. Do you explain the topic?

Options	Percentage of Teachers Respond
Always	97
Often	0
Sometimes	3
Rarely	0



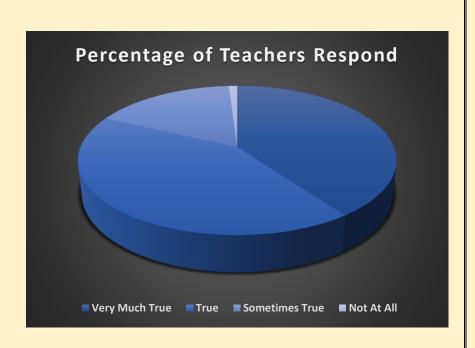
5. Do you thoroughly prepare before you take your classes?

Options	Percentage of Teachers Respond
Very Much	
True	82
True	17
Sometimes	
True	1
Not at All	0



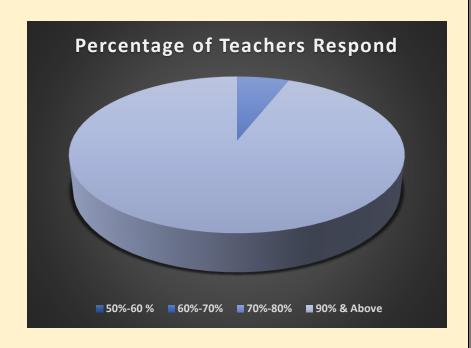
6. Do you prepare quiz/questionnaire/debate etc. in your class to evaluate the students' progress in a topic?

Options	Percentage of Teachers Respond
Very Much	
True	40
True	42
Sometimes	
True	17
Not At All	1



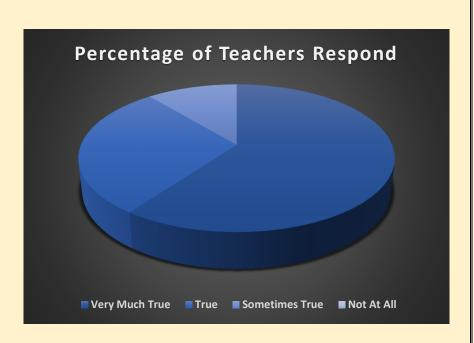
7. How much syllabus did you cover before exams?

Options	Percentage of Teachers Respond
50%-60 %	0
60%-70%	0
70%-80%	6
90% &	
Above	94



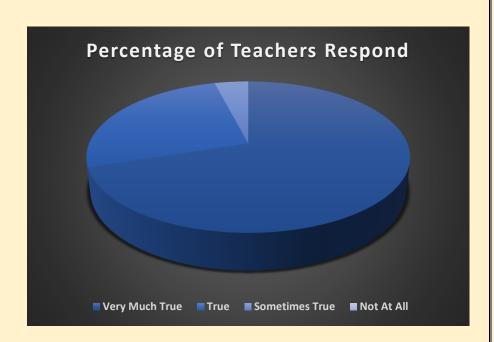
8. Do you identify and discuss with your students their strength and weakness?

Options	Percentage of Teachers Respond
Very Much	
True	60
True	29
Sometimes	
True	11
Not At All	0



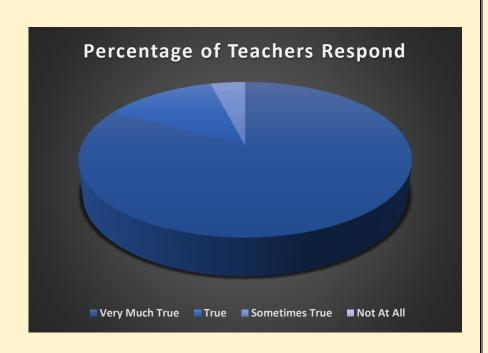
9. Are you able to generate interest among the students about the subject?

Options	Percentage of Teachers Respond
Very Much	
True	70
True	26
Sometimes	
True	4
Not At All	0



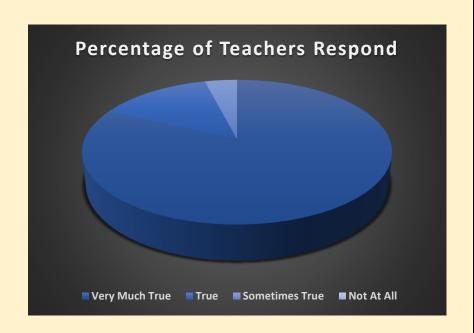
10. Do you encourage your students to take part in other creativities like webinars /workshops /projects /competitions?

Options	Percentage of Teachers Respond
Very Much	
True	83
True	13
Sometimes	
True	4
Not At All	0



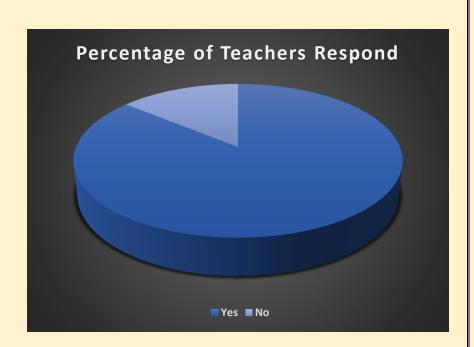
## 11. Do you allow students to ask/discuss about their learning outside of class hours?

Options	Percentage of Teachers Respond
Very Much	
True	82
True	14
Sometimes	
True	4
Not At All	0



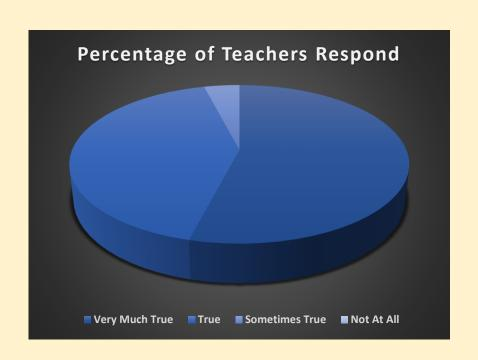
## 12. Did you organize webinars/ workshops for the students?

Options	Percentage of Teachers Respond
Yes	86
No	14



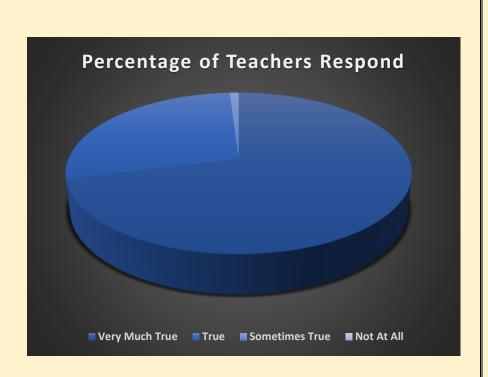
#### 13. Do you discuss about programme and course outcomes with the students?

Options	Percentage of Teachers Respond
Very Much	
True	54
True	42
Sometimes	
True	4
Not at All	0



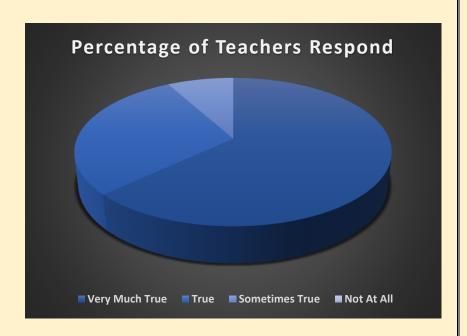
#### 14. Do you inform and guide students about career opportunities?

Options	Percentage of Teachers Respond
Very Much	
True	71
True	28
Sometimes	
True	1
Not at All	0



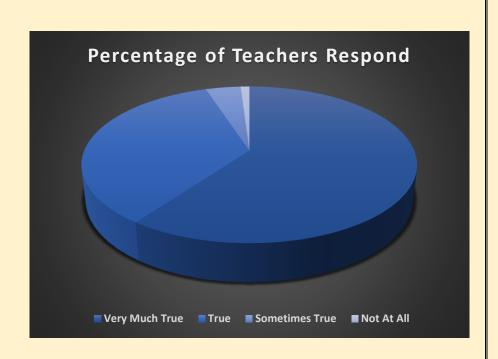
#### 15. Did you participate in counselling /mentoring programme for your students?

Options	Percentage of Teachers Respond
Very Much	
True	60
True	35
Sometimes	
True	4
Not at All	1



## 16. Did you take initiative to motive your students to relief from the stress of this pandemic situation?

Options	Percentage of Teachers Respond
Very Much	
True	63
True	29
Sometimes	
True	8
Not at All	0



#### **Analysis:**

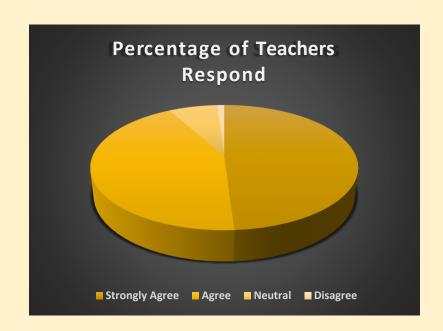
Teachers of the college were asked few questions to access the online teaching procedure adopted by them. The following are the highlights of the procedure:

- All the teachers use WhatsApp as their online platform for online teaching and most of them (97%) also use Google meet as their medium of teaching.
- About 61% of teachers provide E-learning material.
- All the teachers welcome questions from students during your online classes.
- They also discuss the topic of teaching to their students.
- Most of the teachers agreed that they prepare themselves before they take the classes.
- Almost all teachers (99%) prepare questionnaire / quiz/ debate etc to evaluate their students.
- About 94% of the teachers responded that they cover 90% and above of the syllabus before exam.
- All the teachers responded that they discuss the strength and weakness of their students.
- All teachers responded that they generate interest among the students about the subjects and also encourage them to take part in other creativities like webinars/workshops/projects/competitions.
- Teachers also allow their students to discuss about their learning outside of class hours.
- About 86% of teachers organise webinars/workshops for the students.
- Teachers discuss about programme and course outcomes with the students and also guide students about career opportunities.
- About (99%) of the teachers participate in counselling/ mentoring programme for the students.
- Teachers also took initiative to motivate their students to recover from stress during the pandemic situation.

# REPORT OF TEACHERS' FEEDBACK ON INSTITUTION, VIJAYGARH JYOTISH RAY COLLEGE, SESSION: 2021-2022

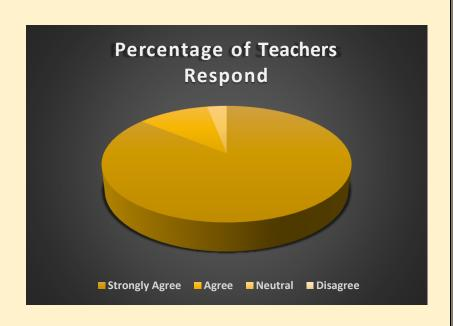
1. The college has given me full freedom to adopt new techniques/strategies of teaching such as group discussion/seminar/learner participation etc.

Options	Percentage of Teachers Respond
Strongly Agree	49
Agree	43
Neutral	7
Disagree	1



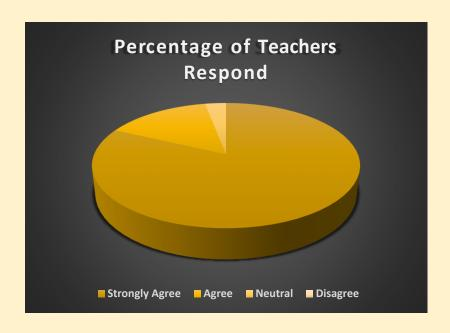
2. The prescribed books or journals are available in sufficient numbers in the library.

Options	Percentage of Teachers Respond
Strongly Agree	86
Agree	11
Neutral	3
Disagree	0



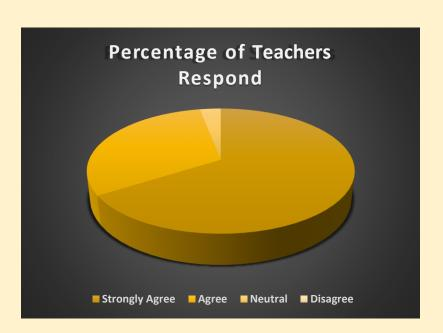
3. The administration is Teachers' friendly.

Options	Percentage of Teachers Respond
Strongly Agree	82
Agree	15
Neutral	3
Disagree	0



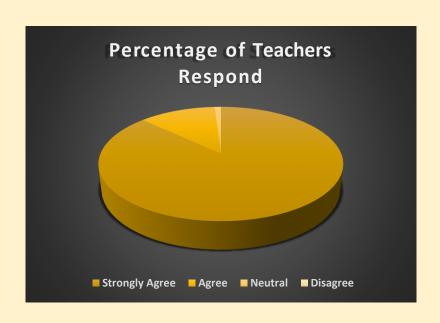
4. The environment in the college is conducive to Teaching and Research.

Options	Percentage of Teachers Respond
Strongly Agree	66
Agree	31
Neutral	3
Disagree	0



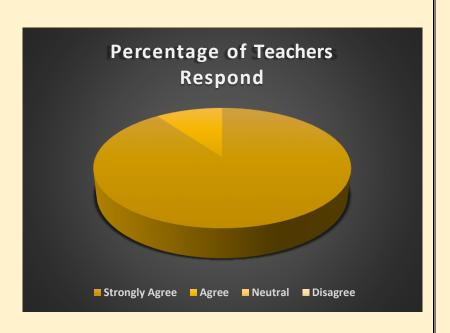
5. I have freedom to adopt new techniques of testing / assessment of students.

Options	Percentage of Teachers Respond
Strongly Agree	87
Agree	12
Neutral	1
Disagree	0



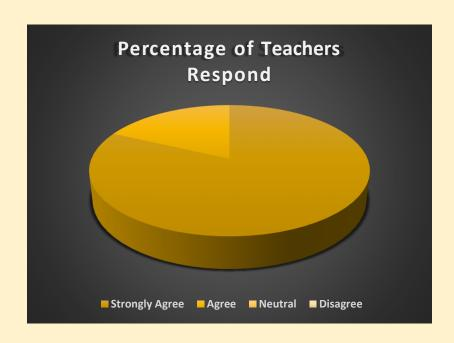
6. Tests and examinations are conducted well in time.

Options	Percentage of Teachers Respond
Strongly Agree	90
Agree	10
Neutral	0
Disagree	0



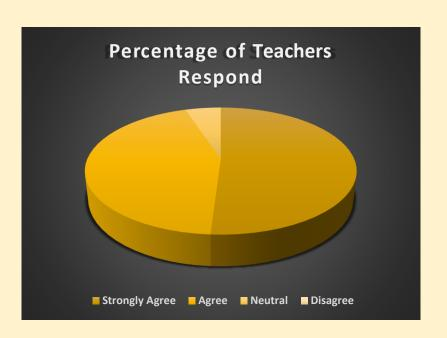
7. The college provides adequate opportunities & support to faculties for upgrading their skills & qualification.

Options	Percentage of Teachers Respond
Strongly Agree	82
Agree	18
Neutral	0
Disagree	0



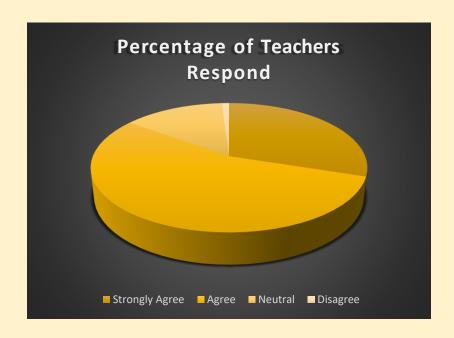
8. ICT facilities in the college are adequate & satisfactory.

Options	Percentage of Teachers Respond
Strongly Agree	51
Agree	44
Neutral	5
Disagree	0



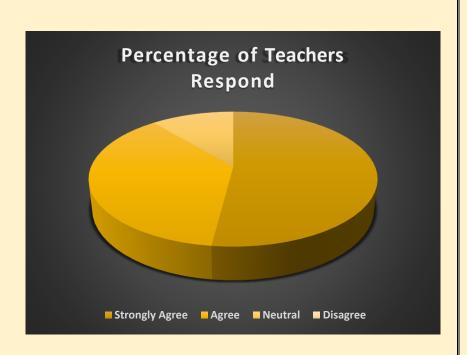
9. Toilets & washrooms are clean & properly maintained.

Options	Percentage of Teachers Respond
Strongly Agree	30
Agree	55
Neutral	14
Disagree	1



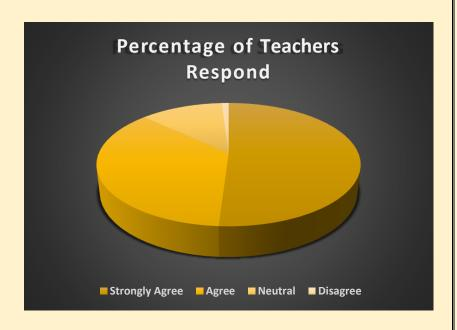
10. Classrooms are clean & properly maintained.

Options	Percentage of Teachers Respond
Strongly Agree	52
Agree	37
Neutral	11
Disagree	0



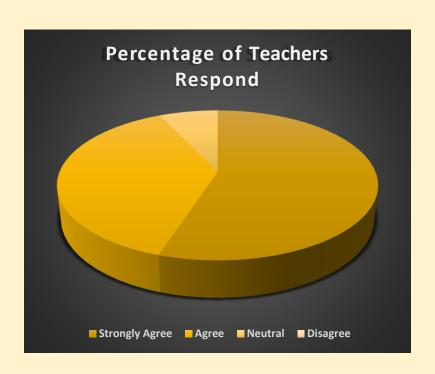
#### 11. Separate space in college canteen is available for teachers.

Options	Percentage of Teachers Respond
Strongly Agree	51
Agree	36
Neutral	12
Disagree	1



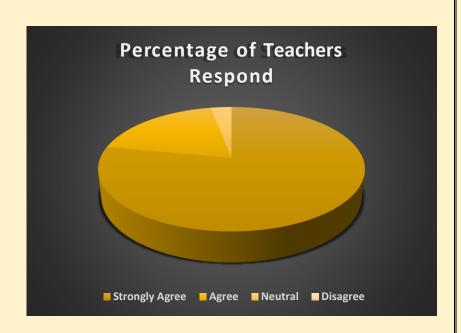
#### 12. Internet facilities are available.

Options	Percentage of Teachers Respond
Strongly Agree	55
Agree	38
Neutral	7
Disagree	0



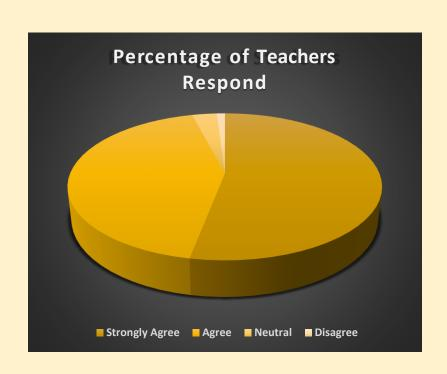
13. Administrative & Office staff are accessible & supportive.

Options	Percentage of Teachers Respond
Strongly Agree	78
Agree	19
Neutral	3
Disagree	0



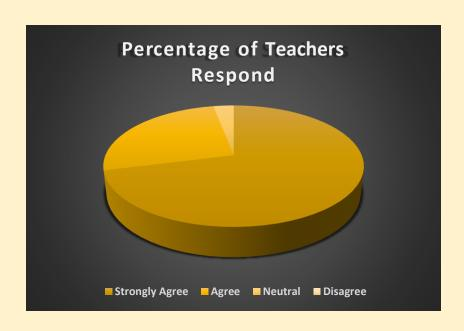
14. The college provides adequate computer/specimen/equipment/chemicals to meet the requirements

Options	Percentage of Teachers Respond
Strongly Agree	53
Agree	43
Neutral	3
Disagree	1



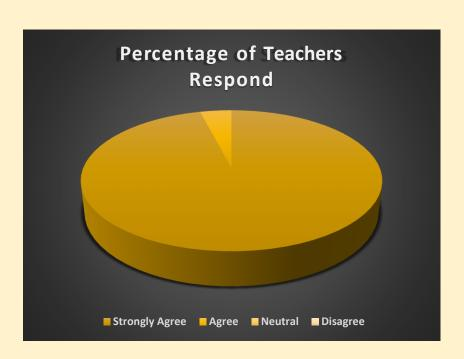
#### 15. Well maintained college premises.

Options	Percentage of Teachers Respond
Strongly Agree	71
Agree	26
Neutral	3
Disagree	0



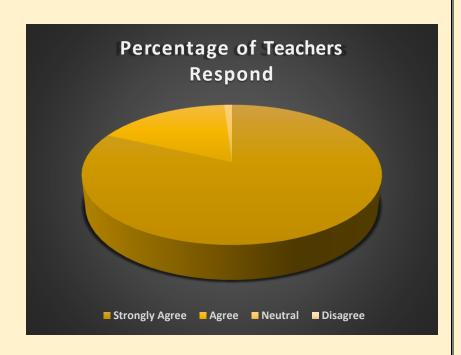
#### 16. The Principal is supportive & accessible to all stuff and students.

Options	Percentage of Teachers Respond
Strongly Agree	96
Agree	4
Neutral	0
Disagree	0



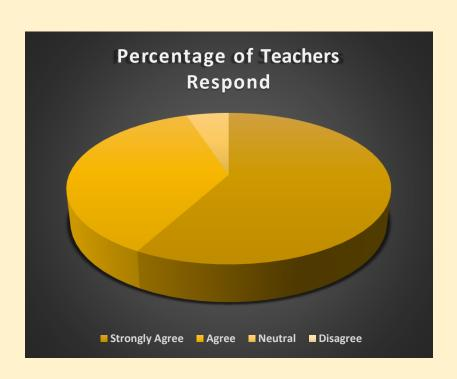
## 17. Banking facilities available.

Options	Percentage of Teachers Respond
Strongly Agree	82
Agree	17
Neutral	1
Disagree	0



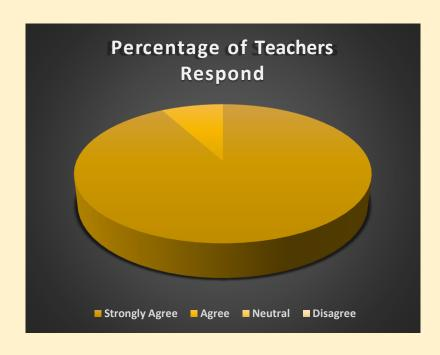
## 18. First aid facility available.

Options	Percentage of Teachers Respond
Strongly Agree	58
Agree	37
Neutral	5
Disagree	0



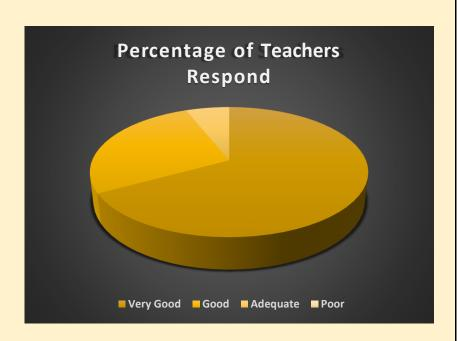
#### 19. Salary disbursement in my college is on time.

Options	Percentage of Teachers Respond
Strongly Agree	92
Agree	8
Neutral	0
Disagree	0



#### 20. How would you rate college infrastructure?

Options	Percentage of Teachers Respond
Very Good	67
Good	27
Adequate	6
Poor	0



#### **Analysis:**

The teachers of the institution were asked few questions about the institution. The following is the summary of responses on different aspect of facilities provided by the college:

- About 92% of the teachers agreed that the institution has given them freedom to adopt new techniques/strategies of teaching such as group discussion/seminar/learner participation.
- 97% of teachers responded that sufficient books or journals are available in the library.
- 100% teachers agreed that the Principal is supportive and accessible to all staff and students.
- Almost all teachers (98%) agreed that administration is teachers' friendly and 78% strongly agreed that administrative and office staff are accessible and supportive and the environment is conductive to teaching and research.
- All teachers agreed that tests and examinations are conducted well in time.
- Similarly, all teachers also agreed that college provides adequate opportunities & support to faculties for upgrading their skills & qualification and also ICT facilities are adequate and satisfactory.
- Most of teachers find the classrooms, toilets & washrooms are clean and properly maintained, and the college premises are well maintained.
- Above 50% teachers strongly agree that internet facilities are available, separate space in the canteen is available, college provides adequate computer/specimen/equipment/chemicals to meet the requirement.
- All teachers agreed that salary disbursement is on time and almost all agreed that proper banking facilities is available.
- More than 50% strongly agree that first aid facility is provided by the college.
- All teachers agreed that college infrastructure is good and adequate.





## Vijaygarh Jyotish Ray College

8/2, Bejoygarh, Jadavpur, Kolkata- 700 032

Telephone: (033) 2412-4082

Website: www.vijaygarhjrcollege.com/

E-mail: vjrcollege@rediffmail.com